⁹ Reading at Home ^e

Purpose

To build fluency, comprehension, word-solving and a love for reading in a supportive, loving environment using text at an independent-level.

Guidelines

- Sit next to your child while s/he reads so you can see the words & illustrations.
- \square Expect it to be on the easy side.
- Make it your child's responsibility to return it to school every single day. (Assist as needed ©)

Parents, please make a point to...

support

Word-Solving

When an error is made WAIT to give your child a chance to work on it independently. When you are certain they are going to keep going, stop them saying something like, "Try that again," or "Make it match."

Comprehension

Ask questions that invite recall AND thinking, such as, "Why do you think __ happened?" or "What do you think __ means?" Urge rereading to build comprehension as needed.

Fluency

Model expressive reading & have your child echo read. Encourage just-right pacing (not too fast, not too slow). Pernonstrate how to attend to the punctuation (pausing at the end of sentences, adding expression based on the punctuation mark).

Compliment Solvey Used the first letter & checked the picture!! One of the picture of the pict

- ∅ Nice job trying a different vowel sound!!
- Super work making your eyes go through the beginning, middle & end of that word!
- ©Lovely job sticking with it to work on solving!

You are self-monitoring & working on it when it does not make sense!♥Your expression is showing that you understand

- what you're reading.
- Wonderful job stopping to think about the text instead of reading to just get to the next page!

②You sounded just like the character would sound!

word solving strategies

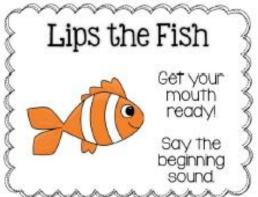
Ways to Take Action

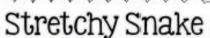
& Solve Words

ALWAYS...

- Make Sense
- Sound Right
- ·Look Right

Eagle Eye Look at the picture. Think "What is in the picture that starts with the beginning letter?







Slowly stretch each letter sound to make the word.

ship = sh ii p

Chunky Monkey



Break the word into chunks you already know. mat flat

spl<u>at</u> ter

Tryin' Lion Try to re-read the sentence.

Think "What makes sense?"

Skippy Frog



Skip the tricky word

Read to the end

Go back & try it again

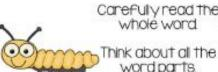
Flippy Dolphin



Flip the vowel sound

Try the long & short sounds.

Careful Caterpillar



Think about all the word parts.

Think about what makes sense

Study Think Ask Respond

Fluent Reading is...

- phrased like talk
- full of meaningful expression
- paused at punctuation
- o not too fast or too slow...pace is JUST RIGHT



Make

sense

Be A self-Monitor!